

# Accessories Guide VEHICLE-MOUNTED COMPUTERS

VH10 VC80

**VC70** 

©2016 ZIH Corp and/or its affiliates. All rights reserved. Zebra and the stylized Zebra head are trademarks of ZIH Corp registered in many jurisdictions worldwide. All other trademarks are the property of their respective owners. 07/2016

# VEHICLE-MOUNTED COMPUTERS

### **Accessories Guide**







### **ACCESSORIES GUIDE**

The Zebra Technologies portfolio of accessories extends the capabilities of your VH10, VC80 or VC70, and enables you to lower the cost of ownership of your Zebra mobile computer.

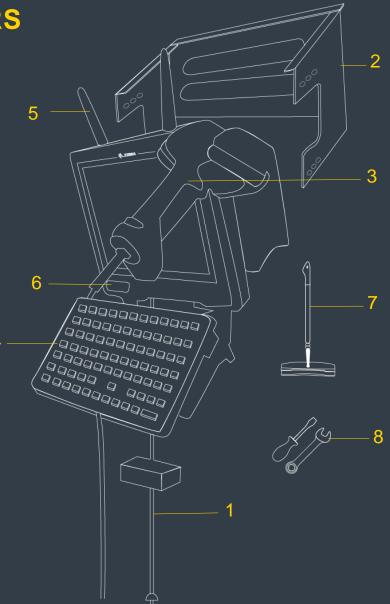
This simple step-by-step guide is designed to assist you with the selection of your accessories based on your needs and use of the computers.

Zebra Confidential: For Internal Use Only



### VEHICLE-MOUNTED COMPUTERS INSTALL ILLUSTRATION

STEP	ACCESSORY	SLIDE
1	Power Supplies & Cables	5-13
2	Mounts	14-17
3	Scanners	18-20
4	Keyboards	21-23
5	Antennas	24-26
6	Voice	27-28
7	Miscellaneous	29-30
8	Service Parts	31-32

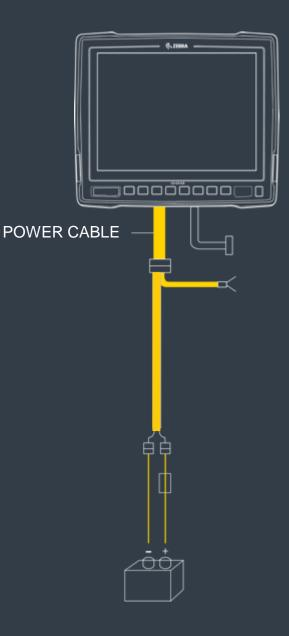




## STEP 1: POWER SUPPLIES AND CABLES (♥)


CHOOSE FROM MULTIPLE INSTALLATION CASES:

- PLUG INTO AN AC WALL OUTLET
  - <u>VC70, VC80 OR VH10</u> \_\_\_\_\_ SLIDE 6
- PLUG INTO THE VEHICLE'S DC POWER
  - <u>VC70</u>
    SLIDE 7-9
    VH10 OR VC80
    SLIDE 10-14





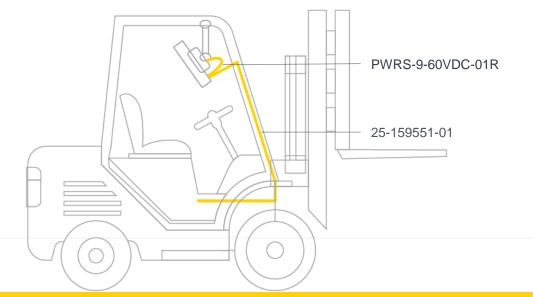




VC70, VC	80 OR VH10	POWERED BY PLUGGING INT	O AN AC WALL OUTLET			
5		<b>BLE</b> eet long, grounded, three wire for power supplies and PWRS-0102246H51R. Associated Countries:		٠	•	•
-	AC POWER SU Order country specific	<b>PPLY for VC70</b> 3 wire grounded AC line cord separately.	<b>ID:</b> PWRS-14000-241R		•	
Q		PPLY ADAPTER CABLE for VC70   e PWRS-14000-241R is used.	<b>ID:</b> 25-159550-01		•	
		<b>PPLY for VH10 and VC80</b> Supply, 18V, 3.3A, order AC cable separate	<b>ID:</b> PS1450	٠		•







### VC70 VEHICLE MOUNT (DC POWER SUPPLY MOUNTED ON THE VC70)

#### DC POWER SUPPLY | ID: PWRS-9-60VDC-01R

External DC Power supply, VC70, 9-60VDC Requires 25-159551-01 fused DC power cable to vehicle battery

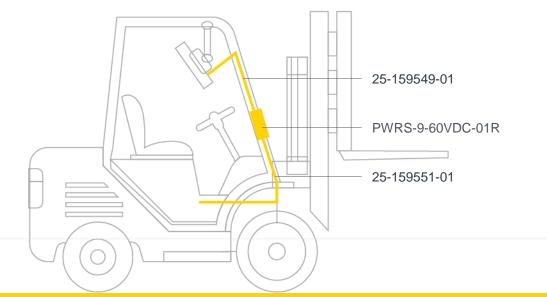
#### DC POWER CABLE | ID: 25-159551-01

Cable, external 9-60V DC power supply to vehicle battery, 10', includes fuse, VC70. Required for the PWRS-9-60VDC-R

Buy both







#### **VC70 VEHICLE MOUNT (DC POWER SUPPLY NOT MOUNTED ON THE VC70)**



#### **EXTENSION CABLE** | **ID**: 25-159549-01

Cable, external power supply to VC70 extender. 6.5', VC70. Required when the PWRS-9-60VDC-01R is not mounted on the back of the VC70.

# Buy all of these

#### DC POWER SUPPLY | ID: PWRS-9-60VDC-01R

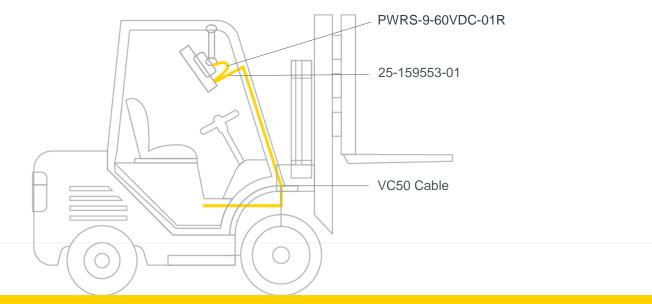
External DC Power supply, VC70, 9-60VDC Requires 25-159551-01 fused DC power cable to vehicle battery

#### DC POWER CABLE | ID: 25-159551-01

Cable, external 9-60V DC power supply to vehicle battery, 10', includes fuse, VC70. Required for the PWRS-9-60VDC-R









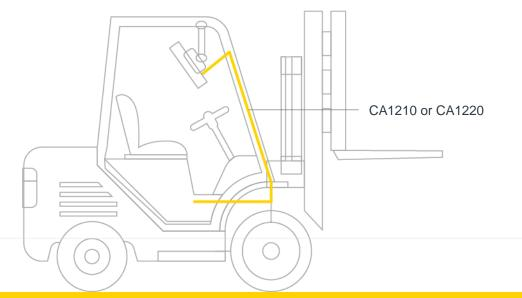
External DC Power supply, VC70, 9-60VDC Requires 25-159551-01 fused DC power cable to vehicle battery

#### POWER ADAPTER CABLE | ID: 25-159553-01

Cable, external power supply to existing VC5090 power cable (25-71919-03R or 25-71919-04R), includes fuses, 2', VC70







#### VH10 OR VC80 **VEHICLE MOUNT (POWER SUPPLY IS INSIDE THE COMPUTER)**

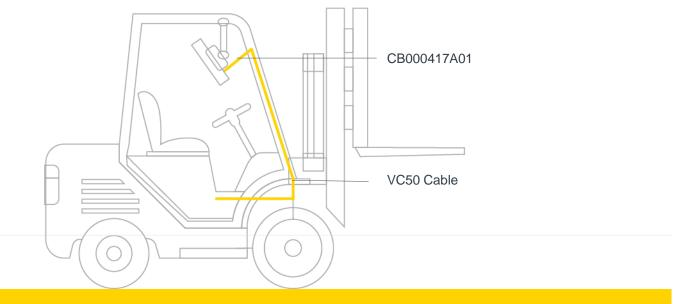
one	O,	<b>DC POWER CABLE</b> Power Extension Cable, DC, 6	
Pick	O	DC POWER CABLE	ID: CA1220

#### DC POWER CABLE | ID: CA1220

Power Extension Cable DC, 6', waterproof - Includes Screen Blanking feature







#### **VH10 OR VC80**

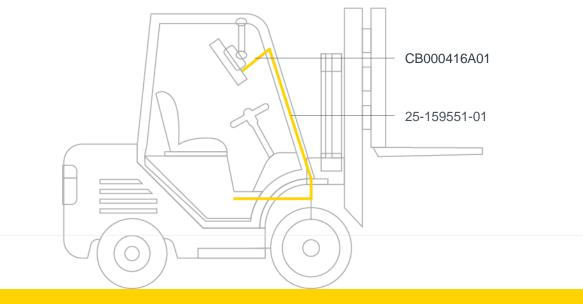
#### VEHICLE MOUNT (WHEN REPLACING VC50 AND REUSING THE VC50 DC POWER CABLE)

#### POWER ADAPTER CABLE | ID: CB000417A01

DC Power Adapter to VC50







#### **VH10 OR VC80**

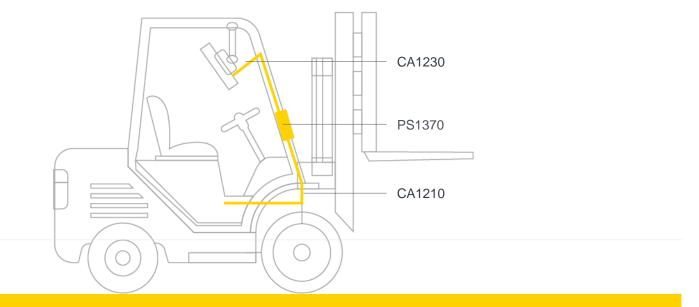
#### VEHICLE MOUNT (WHEN REPLACING VC70 AND REUSING THE VC70 DC POWER CABLE)

#### POWER ADAPTER CABLE | ID: CB000416A01

DC Power Adapter to VC70







#### VH10 OR VC80 VEHICLE MOUNT (WITH PRE-REGULATOR TO DECREASE VOLTAGE -FOR TRUCKS WITH BATTERIES GREATER THAN 48V)



#### DC POWER CABLE | ID: CA1230

DC Power Adapter to VC70

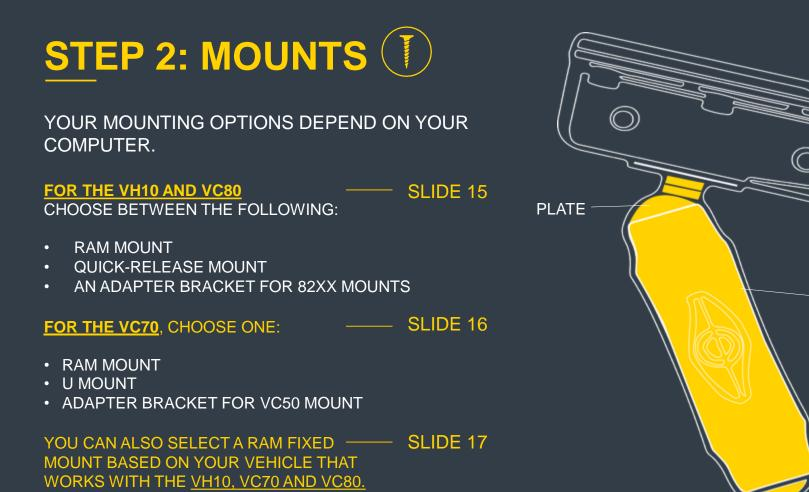


#### PRE-REGULATOR | ID: PS1370

Cable, external 9-60V DC power supply to vehicle battery, 10', includes fuse, VC70. Required for the PWRS-9-60VDC-R





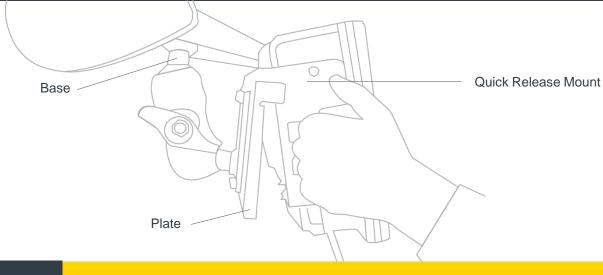


ARM

BASE







#### FOR THE VH10 OR VC80

DO YOU NEED A RAM MOUNT, A QUICK RELEASE MOUNT, OR ADAPTERS TO OLD 82XX MOUNTS?



QUICK RELEASE MOUNT

| **ID:** MT4200

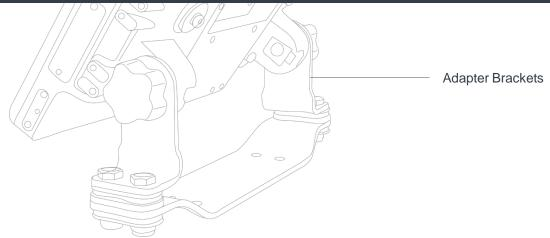
Quick release mount. Attaches to the side of the computer and includes Mounting Plate (MT4205) that attaches to forklift.

$\bigtriangledown$	<b>PLATE</b> Mounting plate for MT4200, Quick Release Mou	<b>ID:</b> MT4205 Int, needed if you have one computer for multiple trucks
Ņ Ņ	ADAPTER BRACKET Adapter bracket kit for the older 82XX mounts	ID: MT4210
•	<b>PLATE</b> VESA plate (for 4" or 12" RAM arm), Can also b	<b>ID: MT3501</b> e attached to Quick Release Mount Plate (MT4205)
<b>£</b>	BASE	ID: MT4510

RAM 2"x3" rectangular base with 2.25" rubber ball. Can be attached directly to VH10 and VC80







### FOR THE VC70DO YOU NEED A RAM MOUNT, AN U MOUNT, OR ADAPTER<br/>BRACKETS TO THE VC50 U MOUNT?

### RAM MOUNT

#### | **ID:** RAM-D-2461U-MOTO7

RAM bridge with RAM-D-2461U RAM MOUNT, D (2.25"") size ball with screws. Including screws to mount the PWRS-9-60VDC-01R External DC Power Supply. Used when replacing equipment already mounted with RAM mounts



#### RAM MOUNT | ID: RAM-D-2461U-MOTO7B

RAM-D-2461U RAM MOUNT, D (2.25"") size ball with screws. Used when the PWRS-9-60VDC-01R External DC Power Supply has to be mounted away or when AC power supply is used. Used when replacing equipment already mounted with RAM mounts



#### U MOUNT | ID: KT

#### | ID: KT-U-MOUNT-VC70-R

U mount, VC70, with mounting hardware



#### ADAPTER BRACKET | ID: KT-VC50ARM3-VC70-R

2 mount adapter arms for VC50 bracket, 3.5", with bolds



#### ADAPTER BRACKET | ID: KT-VC50ARM7-VC70-R

2 mount adapter arms for VC50 bracket, 7", with bolds





VC70, VC	80 & VH10	DEPENDING ON THE VEHICLE, BELOW ARE THE RAM FIXED MOUNTING OPTIONS TO THE COMPUTER AND/OR THE VEHICLE.
2	ARM   ID: RAM mount, 4" a	MT4301
┣	ARM   ID: RAM mount, 12"	MT4302 arm
•	PLATE   ID: VESA plate (for 4	<b>: MT3501</b> <sup>4</sup> " or 12" RAM arm), Can also be attached to Quick Release Mount Plate (MT4205)
8	PLATE   ID: Round plate (for	<b>: MT3502</b> 4" or 12" RAM arm), Uses smaller footprint than MT3501 VESA Plate
440	BASE   ID Clamp base (for	<b>: MT3505</b> 4" or 12" RAM arm), 2" max. width
440	BASE   ID Clamp base (for	<b>: MT3507</b> 4" or 12" RAM arm), 3" max. width
1	BASE   ID Rail base (for 4"	<b>: MT3509</b> or 12" RAM arm), 1-1/4" to 1-7/8"
1	BASE   ID Rail base (for 4"	<b>: MT3510</b> or 12" RAM arm), 2" to 2 1/2"
	BASE   ID RAM 2"x3" rectai	: MT4510 ngular base with 2.25" rubber ball



# STEP 3: SCANNERS (🔊

WHEN SHOPPING FOR SCANNER CABLES, CHOOSE BETWEEN COILED OR STRAIGHT FOR YOUR SCANNER AND BETWEEN A RS232 OR USB PLUG.

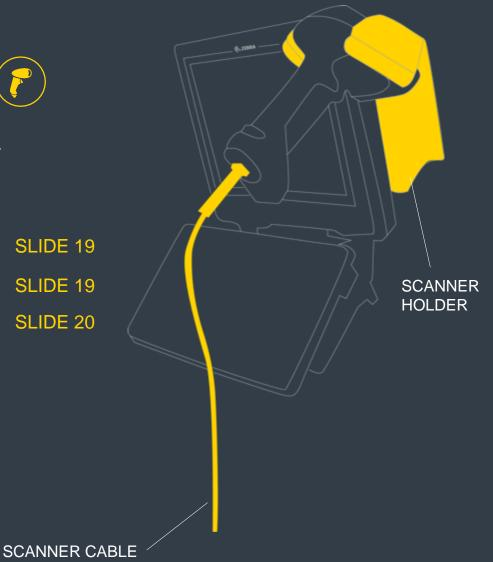
SCANNER CABLES FOR DS36XX

SCANNER CABLES FOR LS/DS 34XX/35XX SLIDE 19

SCANNER HOLDERS INCLUDE

**SLIDE 20** 

- UNIVERSAL OPTIONS
- SOLUTIONS FOR LS34X8ER AND LS35X8ER
- THERMOTRAZ HEATED







		VH10	VC70	VC80
DS36XX	SCANNER CABLES			
	RS232   ID: CBA-RF3-C09ZAR Cable - RS232: DB9 Female Connector, 9ft. (2.8m) Coiled, Power Pin 9, TxD on 2, True Converter, -30C		•	
$\bigcirc$	SHIELDED USB   ID: CBA-UF2-C12ZAR Cable - Shielded USB: Series A Locking Connector for VC70, 12', Coiled, -30C		•	
$\bigcirc$	RS232   ID: CBA-R71-C09ZAR Cable - RS232: DB9 Female Connector, 9ft (2.8m) Coiled, Power Pin 9	•		•
	RS232   ID: CBA-RF2-C09ZAR Cable - RS232: DB9 Female Connector, 9ft (2.8m) Coiled, Power Pin 9, -30C	•		•
À.	SHIELDED USB   ID: CBA-U46-S07ZAR Cable - Shielded USB: Series A Connector, 7ft. (2m), Straight, BC 1.2	•		•
	SHIELDED USB   ID: CBA-U47-S15ZAR Cable - Shielded USB: Series A Connector, 15ft. (4.6m), Straight, BC 1.2	•		•
	SHIELDED USB   ID: CBA-UF1-S07ZAR Cable - Shielded USB: Series A Connector, 7ft. (2m), Straight, BC 1.2, -30C	•		٠
LS/DS 34	XX/35XX SCANNER CABLES			
$\bigcirc$	SHIELDED USB   ID: 25-159548-01 Cable - Shielded USB: Series A Locking Connector for VC70, 12', Coiled, -30C		•	
	RS232   ID: CBA-R46-C09ZBR Cable - RS232: DB9 Female Connector, 9ft. (2.8m) Coiled, Power Pin 9, TxD on 2, True Converter		•	
	RS232   ID: CBA-R49-C09ZAR Cable - RS232: DB9 Female Connector, 9ft. (2.8m) Coiled, Power Pin 9, TxD on 2, True Converter, Low Temp -30C		•	
$\bigcirc$	RS232   ID: CBA-R37-C09ZAR Cable - RS232: DB9 Female Connector, 9ft (2.8m) Coiled, Power Pin 9	•		•
	USB   ID: CBA-U09-C15ZAR Cable - USB: Series A Connector, 15ft. (4.6m) Coiled	•		•
	SHIELDED USB   ID: CBA-U01-S07ZAR Cable - Shielded USB: Series A Connector, 7ft. (2m), Straight, BC 1.2	•		•
	SHIELDED USB   ID: CBA-U10-S15ZAR Cable - Shielded USB: Series A Connector, 15ft. (4.6m), Straight, BC 1.2	•		•





	Scanner Holder	- Scanner		VC80
SCANNE	RHOLDERS			
Pr.	SCANNER HOLDER   ID: KT-SCANMNT-VC70-R Mounting holder for the scanner. For LS34x8ER, LS35x8ER. Requires KT-ACCMNT-VC70-R Accessory side mount bracket		•	
-	ACCESSORY MOUNT   ID: KT-ACCMNT-VC70-R Accessory side mount bracket		•	
	SCANNER HOLDER   ID: 9008951 Thermotrax heated scanner holder with cable management system, 12 Volt, for LS/DS 34xx / 35xx	•	•	•
	SCANNER HOLDER   ID: 9008953 Thermotrax heated scanner holder with cable management system, 36-48 Volt, for LS/DS 34xx / 35xx	•	•	•
	<b>SCANNER HOLDER</b>   ID: 9008952 Thermotrax heated scanner holder with cable management system, 24 Volt, for LS/DS 34xx / 35xx	•		•
ſ	SCANNER HOLDER   ID: KT-SCANMNT-VC80-R Side mounted holder for scanner	•		•

**淡 ZEBRA** 

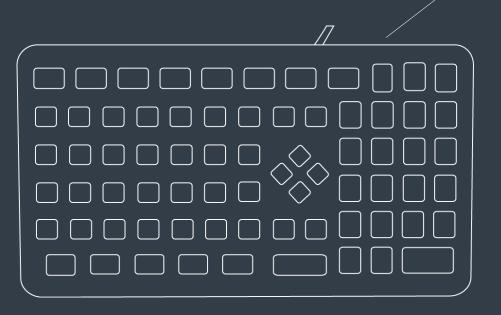


WHILE THE VH10 HAS A BUILT-IN KEYBOARD, THE VC70 AND VC80 GIVE YOU MULTIPLE OPTIONS.

VC80 KEYBOARDS ----- SLIDE 21


VC70 KEYBOARDS — SLIDE 22

**KEYBOARD** 









### VC80 KEYBOARDS AND MOUNTING OPTIONS

KEYBOARD | ID: 9010376 iKey Keyboard, English, backlight, USBCable - RS232: DB9 Female Connector, 9ft. (2.8m) Coiled, Power Pin 9, TxD



KEYBOARD | ID: 9010377 iKey Keyboard, English, color, USB



KEYBOARD | ID: SLK-101-M-USB-3F iKey Keyboard, 101 keys (12 Function keys), large numeric pad, backlight, USB



**MOUNTING TRAY** | ID: KT-KYBDTRAY-VC80-R Keyboard mounting tray. Includes tilting arms, knobs and screws. For all iKey keyboards.

SIDE MOUNT | ID: KT-KYBDMNT-VC80-R Function/Numeric keypad side mount bracket





VC70	KEYBOARDS AND MOUNTING OPTIONS
	KEYBOARD KIT   ID: KT-KYBDAZ-VC70-04R "Keyboard, AZERTY, 65-key Backlit, IP66, secured USB-A, VC70. This bundle includes KT-KYBDTRAY-VC70-R mounting tray with its tilting arms, knobs and screws and protection grill KT-KYBDGRL1-VC70-R.
	KEYBOARD KIT   ID: KT-KYBDNU-VC70-04R "Keypad, Numeric, 21-key Backlit, IP66, secured USB-A, VC70. This bundle includes the KT-KYBDMNT-VC70-R keypad mounting bracket and protection grill KT-KYBDGRL2-VC70-R."
	KEYBOARD KIT   ID: KT-KYBDQW-VC70-04R "Keyboard, QWERTY, 65-key Backlit, IP66, secured USB-A, VC70. This bundle includes KT-KYBDTRAY-VC70-R mounting tray with its tilting arms, knobs and screws and protection grill KT-KYBDGRL1-VC70-R."
	<b>KEYBOARD</b>   ID: KYBD-AZ-VC70-03R "Keyboard, AZERTY, 65-key Backlit, IP66, secured USB-A, VC70 bundled with protection grill KT-KYBDGRL1-VC70-R. Requires KT-KYBDTRAY-VC70-R mounting tray."
	<b>KEYBOARD</b>   ID: KYBD-NU-VC70-03R "Keypad, Numeric, 21-key Backlit, IP66, secured USB-A, VC70 bundled with protection grill KT-KYBDGRL2-VC70-R. Requires the KT-KYBDMNT-VC70-R keypad mounting bracket"
	<b>KEYBOARD</b>   ID: KYBD-QW-VC70-03R "Keyboard, QWERTY, 65-key Backlit, IP66, secured USB-A, VC70 bundled with protection grill KT-KYBDGRL1-VC70-R. Requires KT-KYBDTRAY-VC70-R mounting tray"
Ya and	KEYBOARD      ID: KT-KYBDTRAY-VC70-R      QWERTY/AZERTY Keyboard mounting tray. Includes tilting arms, knobs and screws.
	KEYBOARD    ID: KT-KYBDMNT-VC70-R      Function/Numeric keypad side mount bracket

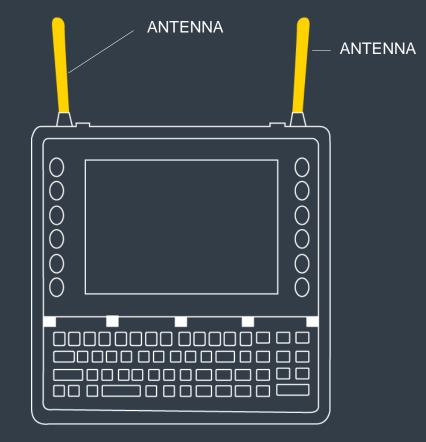




#### YOUR OPTIONS OF ANTENNAS ARE WIDE: —— SLIDE 25

- WIFI <u>VC70, VC80 & VH10</u>
- NARROWBAND <u>VH10 ONLY</u>
- GPS VC80 ONLY
- RIGHT-ANGLE ADAPTER FOR INSTALLATIONS WITH LITTLE OVERHEAD SPACE – VC70, VC80 & VH10







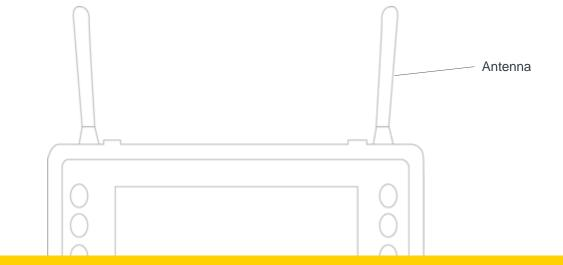


#### HERE'S A LIST OF ANTENNAS AND CONNECTIVITY FOR YOU TO CHOOSE FROM

ALL VCS	ANTENNAS & CONNECTIVITY FOR WIFI
L IL	ANTENNA   ID: 20667-002 Whip antenna (stubby), 802.11 b/g - dipole 2 dBi reverse polarity SMA connector Antenna, dual band, 802.11 a/b/g/n, 2 dBi, RPSMA connector, magnetic mount, 2.9m, WiFi
8+	ANTENNA   ID: AN2010 Antenna, dual band, 802.11 a/b/g/n, 2 dBi, RPSMA connector, magnetic mount, 2.9m, WiFi
L	<b>ANTENNA   ID:</b> AN2020 Antenna, dual band, 802.11 a/b/g/n, 2 dBi, RPSMA connector, magnetic mount, 2.9m, WiFi
	ANTENNA   ID: AN2030 Whip antenna (stubby), dual band, 802.11 a/b/g/n, 2.4GHz 2dBi, 5GHz 3.7 dBi, RPSMA connector, WiFi
VC70	ADAPTERS FOR VC70 TO ATTACH EXTERNAL WIFI ANTENNAS WITH RPSMA CONNECTOR
And	ADAPTER   ID: RPSMA-RTRPSMA-05R ANTENNA ADAPTER RPSMA - RTRPSMA, 5-PACK, Required for the VC70 WiFi Antennas
Amate	ADAPTER   ID: RPSMA-RTRPSMA-10R ANTENNA ADAPTER RPSMA - RTRPSMA, 10-PACK, Required for the VC70 WiFi Antennas

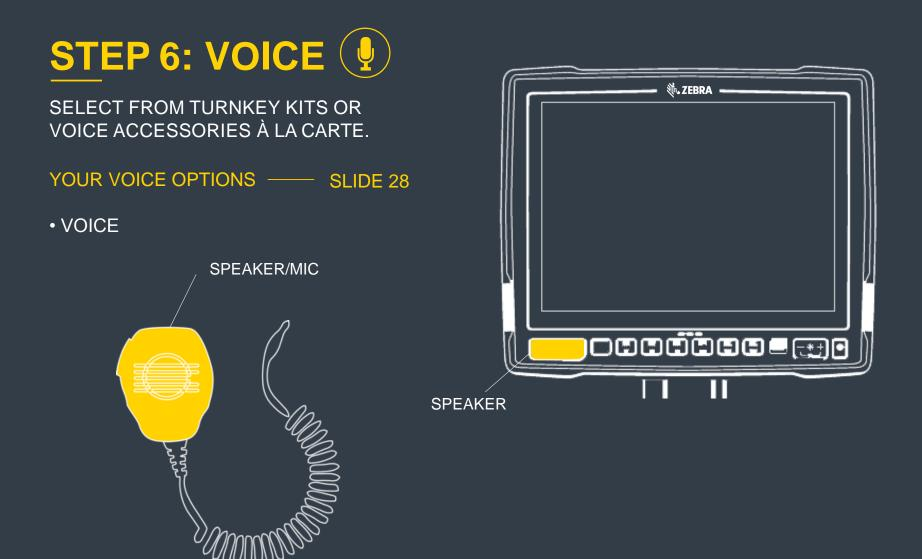






VH10	ANTENNAS & CONNECTIVITY FOR NARROWBAND
	ANTENNA   ID: 9009801 Antenna, Narrow Band 1/4 wave, 406-512 MHz 6" NB
	MOUNT   ID: 9009792 Mount, Magnetic, for Narrowband, antenna, SMA, 12' cable
VC80	ANTENNA FOR GPS
	ANTENNA   ID: RPSMA-RTRPSMA-05R GNSS antenna, magnetic mount, 2.9 m cable
ALL VCS	ALSO AVAILABILE IS A RIGHT ANGLE ADAPTER FOR INSTALLATIONS WITH LITTLE SPACE OVERHEAD, ALL VCS
PAS -	RIGHT ANGLE ADAPTER   ID: AR1000 Right Angle SMA reverse polarity plug-jack Adapter









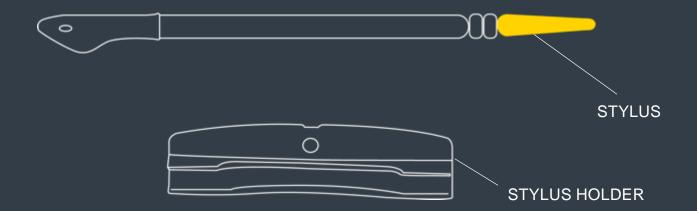
		VH10	VC70	VC80
VOICE				
	MICROPHONE KIT   ID: KT-MIC-01R This bundle includes the VC70 External PTT mic, the Motorola HMN1089B Water-resistant Palm Microphone or equivalent and the KT-ACCMNT-VC70-R Accessory Side mount bracket.		٠	
2	MICROPHONE   ID: HMN1089B Push-To-Talk Hand Microphone, GCAI connector, Water Resistant		٠	
-	SIDE MOUNT   ID: KT-ACCMNT-VC70-R Accessory Side mount bracket		•	
	SPEAKER KIT      ID: KT-SPKR-01R        This bundle includes the External speaker, the Motorola HSN4039A 13 Watt water-resistant loudspeaker        and the 25-159552-01 VC70 external speaker adapter cable.		•	
	SPEAKER      ID: HSN4040A        External speaker, Motorola HSN4040A 13 Watt water-resistant loudspeaker. Requires 25-159552-01		•	
	<b>INTERFACE CABLE   ID:</b> 25-159552-01 Speaker cable adapter, for HSN4040A, VC70. Required to connect the HSN4040A external speaker.		•	
$\triangleright$	SPEAKER/MIC   ID: M1000 Speaker/Mic with push-to-talk function	٠		٠



# STEP 7: MISCELLANEOUS

DON'T FORGET TO CONSIDER THESE: —— SLIDE 30

- STYLUS
- SCREEN PROTECTOR
- CAN BUS CABLE
- USB TO ETHERNET ADAPTER







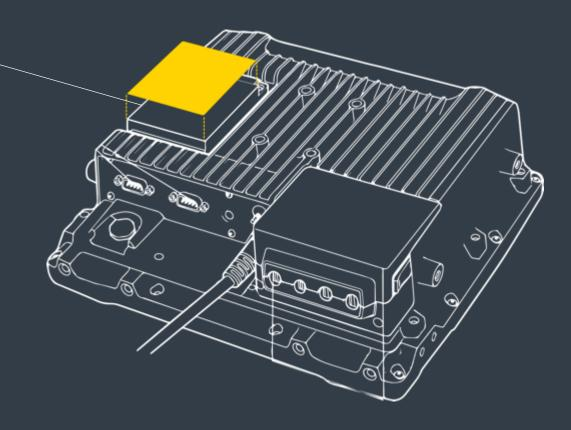
		VH10	VC70	VC80
MISCELL	ANEOUS			10 
	ID: SL0001 Stylus and Stylus Holder	•	•	٠
	ID: VA6200 Screen Protector Pack of 3	٠		
	ID: KT-SPRTCT-VC70-05R Screen Protector Pack of 5		•	٠
$\bigcirc$	ID: CA1300 Screen blanking cable (DB9 to open wires)	٠		•
0	ID: CB-000433-01 CAN Bus Cable (RJ45 to Deutsch)			•
	ID: WA4070 USB to Ethernet Adapter	•		
	ID: 25-159547-01 Cable DB15M to DB9M, for COM2		•	



# **STEP 8: SERVICE PARTS**

#### STOCK UP ON THESE ESSENTIAL SPARE PARTS: ----- SLIDE 32

- TOOL KIT
- KEYPADS
- SPARE BATTERY







	VH10	VC70	VC80
SERVICE PARTS			
ID: AL1001 QWERTY Keypad	•		
ID: AL1002 AZERTY Keypad	•		
<b>ID:</b> AL2002 Front with standard touch screen and function keys	•		
ID: AL2002 Front with heated touch screen and function keys	•		
ID: ST2000   TOOL BOX Modular Services Kit	•		•
ID: KT-VC80-BTRY1-01 Spare Battery			٠
ID: KT-VC80-SCRH1-01 Front with Touch Screen (heated)			٠
ID: KT-VC80-SCRN1-01 Front with Touch Screen (non-heated)			•
ID: BTRY-VC70IAB00 Spare Battery		٠	